
PMEX UPDATE





The scrip is trading above its 200DMA. The RSI resides at 51.

JOSEPH PROPERTY OF THE PROPERT	GOLD	SEE CO.		BUY	
	GOLD	RISK	Entry	Stoploss	Take Profit
	1,964.00	-0.06%	1962.17 - 1963	1,954.2	1972 - 1984

Gold is currently consolidating and if the price closes below 1962 level, then it is anticipated to drop for a correction.

DREDIT SUIDEE 1 OF PLATINUM SOULCE FOREST SOCCOD	PLATINUM 🦲		BUY			
	PLATINUIVI	Entry	Stoploss	Take Profit		
	984.7	-0.26%	978.63 - 981.41	971.85	990 - 998	

Price is still in a bullish trend while performing brief corrections.

	COPPER	LER RISK	BUY				
			Entry	Stoploss	Take Profit		
	3.82	-0.40%	3.8131 - 3.8172	3.78	3.86 - 3.9044		

Copper is approaching its 4H 200MA support and also a bullish trendline support.

	ow Minus	BUY				
	RISK RISK	Entry	Stoploss	Take Profit		
34	,926 0.11%	34878 - 34912	34,736	35060 - 35116		

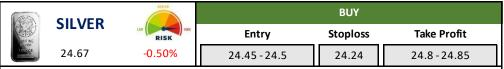
Price has a strong bullish momentum and is anticipated to further rally.



The scrip is trading above its 200DMA. The RSI resides at 51

	GAS	W1 811 W	BUY					
		RISK	Entry	Stoploss	Take Profit			
	2.67	-0.19%	2.648 - 2.657	2.61	2.72 - 2.775			

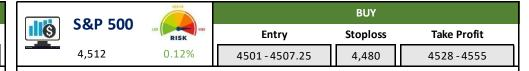
Price is approaching at a crucial Support level and also 200MA, whereas the bearish momentum is still in place, but it is risky at the moment, enter through confirmation.



Silver is anticipated for a corrective move, if price closes above the entry level then it is anticipated to continue its bullish trend

	COTTON	RISK 0.38%	BUY					
	COTTON		Entry	Stoploss	Take Profit			
	87.25		86.96 - 87.05	86.62	87.72 - 88.38			

Cotton is at an uncertain level where the bullish sentiment is prevailing. Look for confirmation.



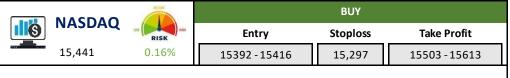
Price has a strong bullish momentum and is anticipated to further rally.

Abbasi and Company (Private) Limited

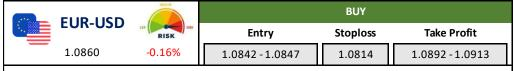
^{*} The risk meter is the graphical representation of the probability of the success of the trading signal.

PMEX UPDATE





Price has a strong bullish momentum and is anticipated to further rally.



Price is looking for a brief correction on 4H timeframe, but the overall bias is bullish. Enter through confirmation

	USD-JPY	RISK	SELL				
	ו אנ-ענט		Entry	Stoploss	Take Profit		
	146.21	0.24%	146.39 - 146.31	146.86	145.66 - 145.39		

The price has reached its Weekly Supply level and a strong correction is anticipated, whereas while looking at the trend of this pair, it is consolidating. HENCE IT IS VERY RISKY TO TRADE

	GBP-USD	-0.13%	BUY				
	GBF-03D		Entry	Stoploss	Take Profit		
	1.2622		1.2605 - 1.2613	1.2569	1.2655 - 1.2671		

GBPUSD is consolidating on the lower timeframes with a bullish anticipation.

Major Headlines

Oil rises on large US stockpile draw, hurricane jitters

Oil prices extended gains on Wednesday after industry data Treasury yields continued to ease as the latest economic data showed a large draw in crude inventories in the U.S., the world's biggest fuel consumer, and as concerns about a crude futures for October climbed 31 cents, or 0.36%, to Thursday and the more active November. see more...

Gold prices hold at 3-week high as dollar, yields dip on weak data

Gold prices steadied at three-week peaks on Wednesday, aided by a weaker dollar as softer-than-expected U.S. economic data spurred bets that the Federal Reserve will have limited headroom to keep raising rates. see more...

Dow ends higher as weak economic data boosts Fed pause bets

showing an unexpected fall in consumer confidence and a surprise drop in job openings pushed up bets that the Fed is hurricane in the Gulf of Mexico kept investors on edge. Brent likely to stand pat on rates in SeptemberThe U.S. Labor Department's latest Job Openings and Labor Turnover Survey \$85.80 a barrel by 0415 GMT. The October contract expires on (JOLTs) report, a measure of labor demand, showed job openings in July fell to about 8.8 million, missing see more...

USD/JPY Price Analysis: Pair recovers from recent losses, plods above 146.00

USD/JPY recovers from the previous day's losses, trading higher around 146.20 at the time of writing during the Asian session on Wednesday. The pair registered losses due to the fall in the US Dollar (USD), which could be see more...

EUR/USD snaps two-day winning streak, trades lower around 1.0870

EUR/USD snaps a two-day winning streak, trading around 1.0870 during the Asian session on Wednesday. However, the EUR/USD pair strengthened due to the retreating US Dollar (USD), prompted by the downbeat economic data from the United States (US) on Tuesday. see more...

GBP/USD retreats on US Dollar recovery, trades near 1.2630

GBP/USD trades lower around 1.2630 on the back of a recovery in the US Dollar (USD), which could be attributed to the improvement in US Treasury yields snapping a two-day losing streak. The US Dollar Index (DXY), which measures the performance of the Greenback against see more...

Abbasiand Company (Private) Limited

^{*} The risk meter is the graphical representation of the probability of the success of the trading signal.

ECONOMIC CALENDAR



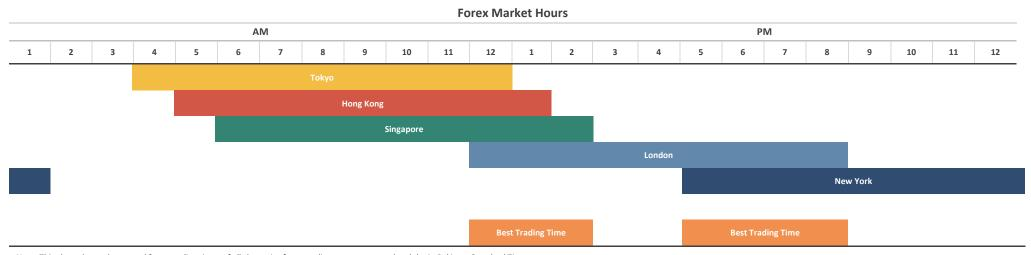
Event	Dates	Time	Currency	Importance	Actual	Forecast	Previous
United Kingdom - Bank Holiday	28-Aug-23	All Day					
CB Consumer Confidence (Aug)	29-Aug-23	7:00 PM	USD	High Volatility	106.1	116	117
ADP Nonfarm Employment Change (Aug)	30-Aug-23	5:15 PM	USD	High Volatility		195K	324K
GDP (QoQ) (Q2)	30-Aug-23	5:30 PM	USD	High Volatility		2.40%	2.00%
Pending Home Sales (MoM) (Jul)	30-Aug-23	7:00 PM	USD	High Volatility		-0.10%	0.30%
Crude Oil Inventories	30-Aug-23	7:30 PM	USD	High Volatility		-2.921M	-6.135M
Manufacturing PMI (Aug)	31-Aug-23	6:30 AM	CNY	High Volatility		49.5	49.3
CPI (YoY) (Aug)	31-Aug-23	2:00 PM	EUR	High Volatility		5.10%	5.30%
Core PCE Price Index (YoY) (Jul)	31-Aug-23	5:30 PM	USD	High Volatility		4.20%	4.10%
Core PCE Price Index (MoM) (Jul)	31-Aug-23	5:30 PM	USD	High Volatility		0.20%	0.20%
Initial Jobless Claims	31-Aug-23	5:30 PM	USD	High Volatility		235K	230K
Average Hourly Earnings (MoM) (Aug)	01-Sep-23	5:30 PM	USD	High Volatility		0.30%	0.40%
Nonfarm Payrolls (Aug)	01-Sep-23	5:30 PM	USD	High Volatility		170K	187K
Unemployment Rate (Aug)	01-Sep-23	5:30 PM	USD	High Volatility		3.50%	3.50%
ISM Manufacturing PMI (Aug)	01-Sep-23	7:00 PM	USD	High Volatility		46.6	46.4
ISM Manufacturing Prices (Aug)	01-Sep-23	7:00 PM	USD	High Volatility		43.5	42.6

Source: Investing.com

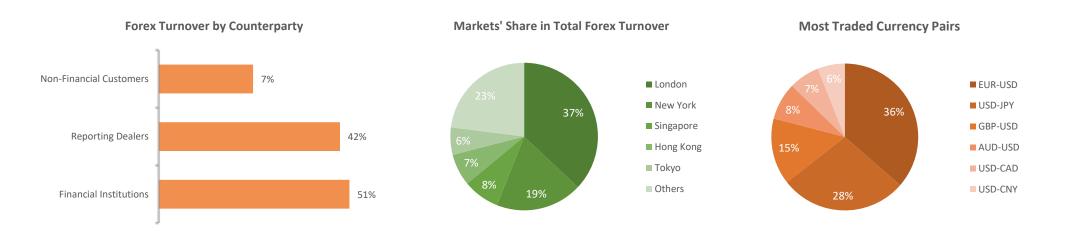
Abbasiand Company (Private) Limited

FOREX MARKETS' STATISTICS





Note: This chart shows the normal forex trading times of all the major forex trading centers across the globe in Pakistan Standard Time.



Sources: ACPL Research, Forexmarkethours, Dailyfx, Ig

Abbasiand Company (Private) Limited 4

DISCLAIMER

This report has been prepared by Abbasi and Company (Private) Limited and is provided for information purposes only. Abbasi and Company (Private) Limited (ACPL) is engaged in brokerage business of commodities futures in Pakistan and to provide the trading/execution facility on Pakistan Mercantile Exchange (PMEX). There is risk of loss in trading in derivatives (futures). The author, directors and other employees of Abbasi and Company (Private) Limited and its affiliates cannot be held responsible for any loss in trading. Futures; futures on margin carries a high level of risk and may not be suitable for all investors. The high degree of leverage can work against the investor/ traders. Before deciding to invest in Commodity derivatives, you should carefully consider your investment objectives, level of experience, and risk appetite. The possibility exists that you could sustain a loss of some or all of your initial investment and therefore you should not invest money that you cannot afford to lose. You should be aware of all the risks associated with futures trading in commodities and other financial products. We take no responsibility for any loss made in investment on any instruments through us. In any event Abbasi and Company (Private) Limited, its affiliates, agents will not be liable to anyone for any decision made or action taken for investment/ trading. Abbasi and Company (Private) Limited, its affiliates, directors and employees cannot be held responsible for any loss in trading due to any problem in connectivity; failure of system; technical problem in the software or any other reason whatever. All the reports/ recommendations/ trading calls/ opinions are advisory in nature and contains the opinions of the author, which are not to be construed as investment advices. The author, directors and other employees of Abbasi and Company (Private) Limited and its affiliates cannot be held responsible for the accuracy of the information presented herein or for the results of the positions taken based on the opinions expressed in the reports/ views from Abbasi and Company (Private) Limited. All the views/ recommendations/ trading calls and opinions are based on the information, which are believed to be accurate and no assurance can be given for the accuracy of these information.

Derivatives trading involve substantial risk. The valuation of the underlying may fluctuate, and as a result, clients may lose their entire original investment. In no event should the content of this research report be construed as an express or an implied promise, guarantee or implication by, or from, Abbasi and Company (Private) Limited that you will profit or that losses can, or will be, limited in any manner whatsoever. Past results are no indication of future performance. The information provided in this report is intended solely for informative purposes and is obtained from sources believed to be reliable. Information is in no way guaranteed. No guaranteed of any kind is implied or possible where projections of future conditions are attempted. Investments in securities market are subject to market risks, read all the related documents carefully before investing.

All rights reserved by Abbasi and Company (Private) Limited. This report or any portion hereof may not be reproduced, distributed, or published by any person for any purpose whatsoever. Nor can it be sent to a third party without prior consent of Abbasi and Company (Private) Limited. Action could be taken for unauthorized reproduction, distribution, or publication.

The research analyst, primarily involved in the preparation of this report, certifies that (1) the views expressed in this report accurately reflect his/her personal views about the subject commodity/index /currency pair and (2) no part of his/her compensation was, is or will be directly or indirectly related to the specific recommendations or views expressed in this report.

DISCLOSURE

Following exchange rates are used to convert investment and profit values:

USD/PKR: 302.00 JPY/PKR: 2.06

To arrive at our Target Price, Abbasi & Company (Private) Limited uses following methods:

- Technical Analysis
- Fundamental Analysis

Furthermore, profit and returns are inclusive of all expenses including PMEX Fee, ACPL Fee & Sales Tax

RESEARCH DISSEMINATION POLICY

Abbasi & Company (Private) Limited endeavors to make all reasonable efforts to disseminate research to all eligible clients in a timely manner through either physical or electronic distribution such as email, fax mail etc. Nevertheless, all clients may not receive the material at the same time.

PREPARED BY

Haroon Abdul Razzaq Phone: (+92) 42 38302028 Ext: 116

Email: haroon@abbasiandcompany.com

RESEARCH DEPARTMENT

6 - Shadman, Lahore Phone: (+92) 42 38302028; Ext: 116, 117 Email: research@abbasiandcompany.com web: www.abbasiandcompany.com

HEAD OFFICE

6 - Shadman, Lahore Phone: (+92) 42 38302028 Email: support@abbasiandcompany.com

web: www.abbasiandcompany.com